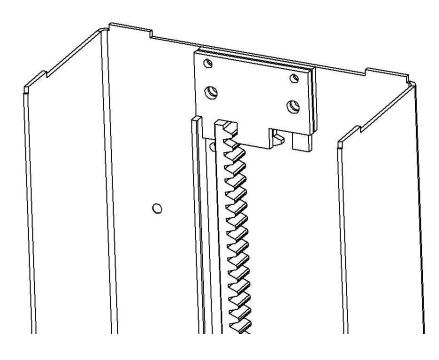
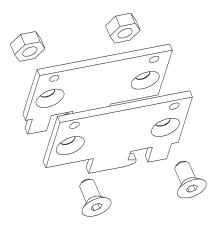
Mounting of height expander.

The picture show the top of a column where the tabletop support have been suppressed.

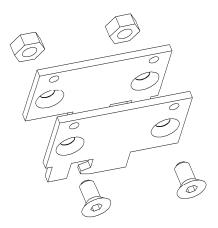
The height expander is mounted the following way;

- 1. M4x8 screw fixing the tooth rack is removed
- 2. Tooth rack is pushed down for gaining space for the expander
- 3. Height expander is mounted (screws is supplied with the expander)









Left leg extender bracket